




Person County

LOCAL FARMS AND FOOD PROFILE


DATA FROM 2017 & 2012 USDA CENSUS. MORE INFO AT GO.NCSU.EDU/AGCENSUS



82,194 **ACRES** - OF -**FARMS**











SOD, GREENHOUSE, **NURSERY, FLORICULTURE FARMS**







VALUE OF SOD, GREENHOUSE,





TOTAL CROP FARMS,

\$34,417,000 **VALUE OF CROP**

INCLUDING NURSERY & GREENHOUSE





FARMS THAT SELL DIRECT TO CONSUMER



\$622,000



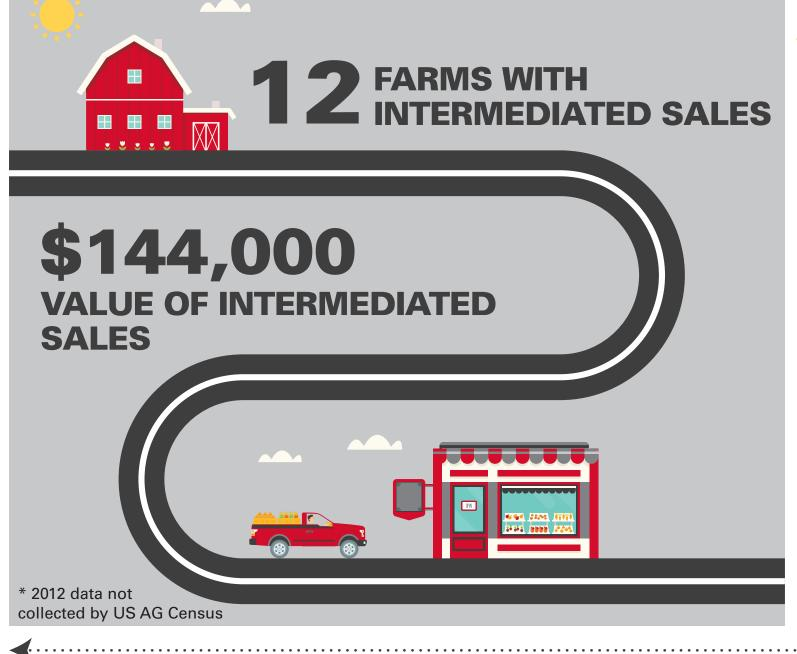






\$6,429,000 **VALUE OF GRAIN, OILSEED, BEAN, PEA PRODUCTS**







VALUE OF

BERRY

* Insufficient Data

FRUIT, NUT &

FRUIT, NUT & **BERRY FARMS**



VEGETABLE, MELON, & **POTATO FARMS**





AGRITOURISM REVENUE * Insufficient Data **DOWN FROM AGRITOURISM**



FEMALE PRODUCERS



226 **NEW & BEGINNING FARMERS**



66 **PRODUCERS WITH MILITARY SERVICE**



55.7 PRINCIPAL PRODUCER AVERAGE AGE

FARMS



NC FarmLink



NC Local Food

2012